SEAVIEW// ELEVATE YOUR ELECTRONICS



INSTALLATION INSTRUCTIONS

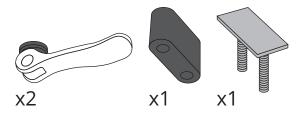
For Seaview Folding Light Bar Kit:

LTB90

Refer to website for most up to date instructions and videos.

WWW.SEAVIEWGLOBAL.COM

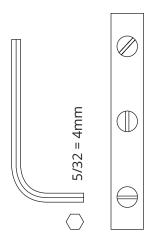
PARTS INCLUDED



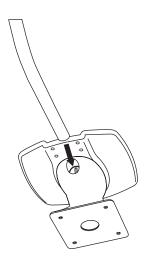
TOOLS NEEDED



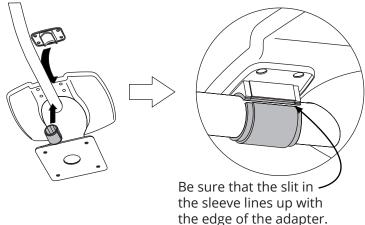
Sudbury Elastomeric Marine Sealant is recommended. To purchase call 800-655-7922 or visit www.seaviewglobal.com



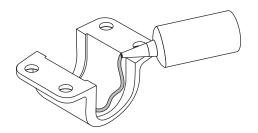
Insert the Light Bar into the back of the Seaview mount.



Place the rubber sleeve around the Light Bar then place the white plastic adapter on top. Be sure that the adapter locks into place onto the sleeve. The four bolt holes on the adapter should line up to the four holes on the Seaview Top Plate.

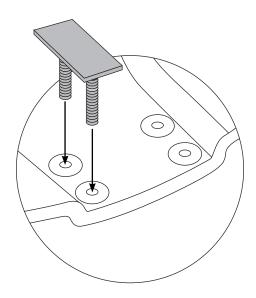


Apply soapy water onto the stainless steel bracket as shown here.





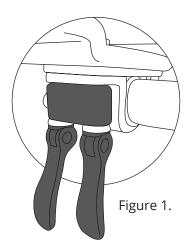
Insert the bracket into the Top Plate bolt holes as shown.

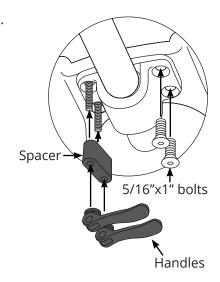




Secure the stainless steel bracket in place with the spacer and handles.

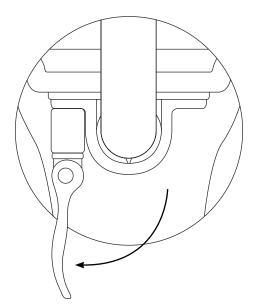
- a. Use the two 5/16"x1" bolts that came with your Light Bar to secure the other side of the assembly. Engage first couple of threads to just hold the stainless steel saddle.
- b. Slide spacer over studs.
- c. Handle should be down (parallel to studs) to engage threads, as shown in figure 1.
- d. Rotate clockwise to tighten.
- e. Tighten 5/16"x1" bolts until snug.

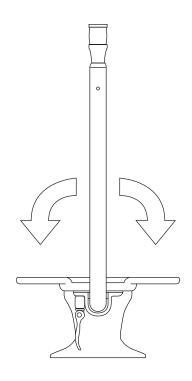






To loosen clamp assembly pull both handles down and twist counter clockwise.

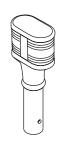




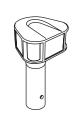
OPTIONAL ACCESSORIES

Call 800-655-7922 or visit www.seaviewglobal.com for available accessories.

LIGHT BAR TOPS



LTBP-1197Perko 1197
incandescent light.



LTBA-7800 Attwood LED Light.

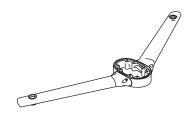


LTBU1A1197 Light Bar Top with Perko 1197 incandescent light, can fit GPS.



LTBU1A800 Light Bar Top with Attwood LED Light, can fit GPS.

SPREADER KIT

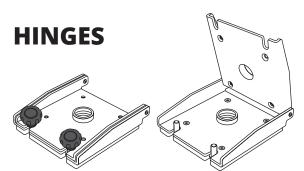


SP1-MODAllows user to mount GPS units or antennas onto a Seaview Modular Mount.

WEDGES



Compensates for plane angle. Available in 2, 4 or 6 degree wedges.



Seaview Hinge Adapters fold in any direction necessary for added height clearance.



SEAVIEW//

Tel: 800-655-7922 www.seaviewglobal.com EUROPEAN OFFICE

Tel: +33 4 94 53 27 70 www.seaviewprogress.com